
		WORKSHEET	
Name:			
Standard:	Age:		
Date:			LERRNERS'

(1) Count the balls.




Now choose the picture that shows how you count down 2



(2) Count the bananas.



Now choose the picture that shows how you count down 1



(3) Count the bees.



Now choose the picture that shows how you count down 2



	WORKSHEET	
Name:		
Standard:	Age:	LERRNERS'
Date:		PLANET

(4) Count the bicycles.




Now choose the picture that shows how you count down 4



(5) Count the apples.



Now choose the picture that shows how you count down 3



(6) Count the Houses.



Now choose the picture that shows how you count down 3